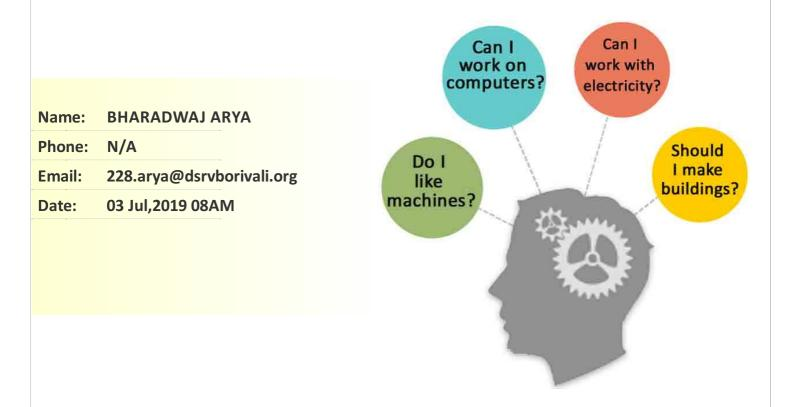


Engineering Branch Selector Report



Engineering Branch Selector Benefits



This report shares brief knowledge about all the major Engineering Branches.



This report helps in matching your work interest with specific real life work situations as per different Branches of Engineering.



The report has been scientifically designed, formulated and customized in a unique manner for you.



With this Report you will get an answer to which Branch of Engineering you can opt for.



This report is very comprehensive, lucid, easy to understand and the results are displayed in the form of Table and Graph.

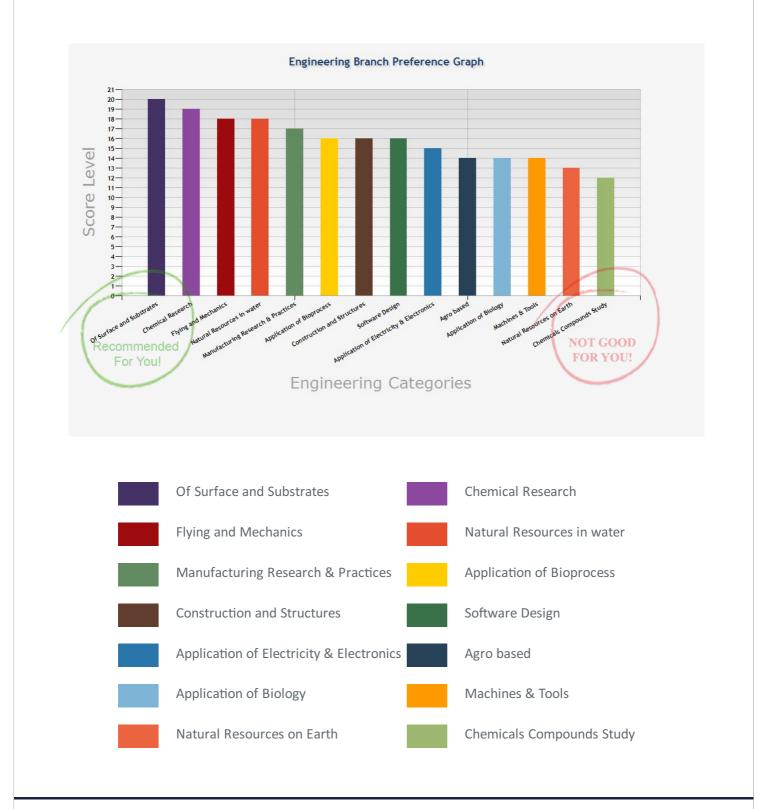


This report provides you with personalized preferential analysis of different engineering branches.



Engineering Branch Selector Report

BHARADWAJ, this graph depicts your scores on engineering categories. Locate your first longest bar followed by the others.





Engineering Branch Selector Report

Table showing interpretation of the result

Engineering Group	Score	Engineering Branch in the Group	Position on Graph
Of Surface and Substrates	20	Ceramic Engineering	1
Chemical Research	19	Paint Technology Chemical Engineering	-
		Nuclear Engineering	2
Flying and Mechanics	18	Aeronautical Engineering	3
Natural Resources in water	18	Marine Engineering	3
		Naval and Ocean Engineering	J
Manufacturing Desserved 8		Petroleum and oil Engineering	
Manufacturing Research & Practices	17	Production Engineering Manufacturing Engineering	4
Application of Bioprocess	16	Leather Technology	-
Application of Bioprocess		Pulp and Paper Engineering	5
		Textile Engineering	
Construction and Structures	16	Architecture Engineering	5
		Civil Engineering	Э
Software Design	16	Computer Science Engineering	5
		Information Technology	5
Application of Electricity & Electronics	15	Electrical Engineering	6
		Electronics Engineering	
		Instrumentation Engineering	
		Optical Engineering TeleCommunication Engineering	
Agro based	14	Agriculture Engineering	_
		Food Technology	7
Application of Biology	14	Biochemical Engineering	7
		Biomedical Engineering	
		Biotechnology	
Machines & Tools	14	Automation and Robotic Engineering	7
		Automobile Engineering	/
		Mechanical Engineering	
Natural Resources on Earth	13	Environmental Engineering	8
		Material and Metallurgical	
		Engineering Mining Engineering	
Chemicals Compounds Study	12	Plastic Technology	9
		Polymer Technology	
		Rubber Technology	



» BHARADWAJ, this graph depicts your potential to study all the Engineering categories so that you can select the right Branch accordingly.

» Potential refers to capacity, strength and caliber. Graph is divided into six equal sections : Very High, High, Above Average, Average, Below Average and Very Low.

» A descriptor is added to all the sections where your score might fall in the next page.

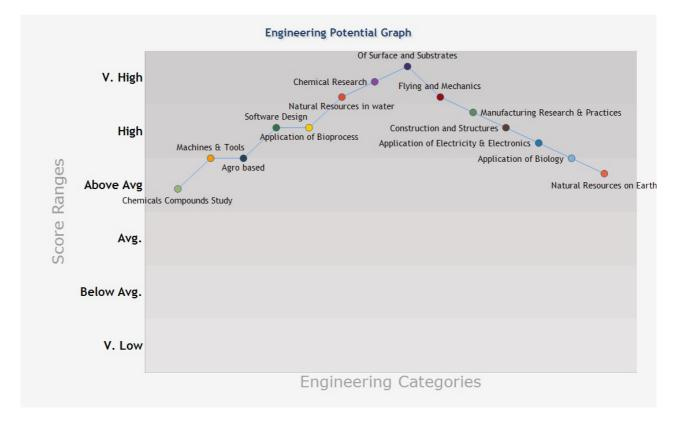




Table showing interpretation of Potential Graph

Category	Description			
Very High	Branch scores placed in this range are at very high position on the graph. As an engineering aspirant you should feel very confident about selecting these branches where your true potential will be utilized. Your abilities and interest are completely in consonance with the potential required to study these branches as well as to work as a professional in this Area. Although you are the right person to select and study these Branches yet we would recommend you to maintain the good study habits regularly and study with keen interest.			
High	Branch scores placed in this Range are comparatively at High position on the graph. As an aspirant engineer you can go about selecting these. Although you are able enough to select and study these branches yet we would recommend you to study regularly, keep in touch with good class fellows and professors to remain motivated and guided also maintain the good study habits regularly and study with keen interest.			
Above Average	Branch scores placed in this range are an above average position on the graph. As a prospective engineer can be enthusiastic about selecting these branches. Your abilities and interest are above average and you are blessed with the potential required to study these branches. We would recommend you to study hard regularly, keep in touch with good class fellows and professors to remain motivated and guided. Maintain the good study habits and try to develop applied knowledge apart from theoretical facts.			
Average	Branch scores falling in this range are an average position on the graph. As an engineering aspirant you should firmly decide before selecting these branches. We would recommend you to study very hard regularly, keep in touch professors to remain motivated and guided. You need good study habit regularly and study with keen interest. Also try to develop applied knowledge apart from theoretical facts. Do not believe in Rote memory and develop more of conceptual knowledge for further implications.			
Below Average	Branch scores falling in this range are at a below average position on the graph. As a hopeful engineering student you should notice this score level. Selecting these branches might not be a right decision for you in long run. It might not give the opportunities where your true potentials will be utilized. Try to match your abilities and interest in some Branch with the average to Higher score range to study these area. Although you might get the chance to select and study these branches yee we would not recommend you to select them. By personal choice and strong will if you still select these Branches you will have to study extremely hard and regularly, attend all the classes.			
Very Low	Branch scores falling in this range are at very Low position on the graph. As an engineering aspirant you should notice and consider this alarming score level. Selecting these branches might not be a right decision for your true potentials to be utilized. Try to match your abilities and interest in consonance with the average to higher score range branches to study these as well as to work as a professional in that Area. Although you might be able to select and study these branches yet we would not recommend you to select them.			